


Fast Recover Diode in TO-247AD

Features

- Fast Recovery.....trr= 40ns
- Operating Temperature.....150 °C
- Reverse Voltage.....600V
- Avalanche Energy Rated



- Case: TO-247AD (plastic package). Lead free; RoHS compliant
- Molding Compound Flammability Rating: UL 94 V-0
- **Terminals:** High temperature soldering guaranteed: 260 °C/10 sec. at terminals



Applications

- Switch Mode Power Supplies
- Hard Switched PFC Boost Diode
- UPS Free Wheeling Diode
- Motor Drive FWD
- SMPS FWD

Absolute Maximum Ratings

Symbol	Parameter	Value	Units
V_{RRM}	V _{RRM} Peak Repetitive Reverse Voltage		V
I _{F(AV)}	I _{F(AV)} Diode Continuous Forward Current (T _C =100°C)		Α
IFRM	Repetitive Peak Surge Current (20kHz Square Wave)	60	Α
İfsm	Nonrepetitive Peak Surge Current for Per Diode (Halfwave 1 Phase 50Hz)		А
TJ	Operating JunctionTemperatureRange	-55 to +150	℃
T _{STG}	StorageTemperatureRange	-55 to +150	℃

Electrical Specifications (TJ = 25 °C unless otherwise specified)

Symbol	Parameter	Test Conditions	Min.	Тур.	Max.	Units
VR	Cathode to Anode Breakdown Voltage	IR = 100μA	600			
V	Diode Forward Voltage	I _F =30AT _C =25°C		2.0	2.4	V
V _F	Diode Forward Voltage	I _F =30AT _C =125°C		1.4		V
lou	Maximum Poverse Leakage Current	VR=600VT _C =25°C			100	μΑ
IRM	Maximum Reverse Leakage Current	VR=600VT _C =125°C			1	mA

Rev.1.0,23-May-2012 www.crea-tek.com



Dynamic Recovery Characteristics(TJ = 25 °C unless otherwise specified)

Symbol	Parameter	Test Conditions	Min.	Тур.	Max.	Units
I _{RRM}	Diode Peak Reverse Recovery Current			1.6		Α
Qrr	Reverse recovery charge (Area Under the Curve Defined by IRRM andtrr).	V _{DD} =30V;I _F =1A; dif/dt=100A/μs;		30		nc
trr	Diode Reverse Recovery Time See Fig.4			33	40	ns
S	S=tb/ta			0.82		
I _{RRM}	Diode Peak Reverse Recovery Current			9		Α
Qrr	Reverse recovery charge (Area Under the Curve Defined by IRRM andtrr).	$V_{DD}=400V;I_{F}=30A;$ dif/dt=500A/ μ s;		210		nc
trr	Diode Reverse Recovery Time	See Fig.4		41	46	ns
S	S=tb/ta			1.17		

Fig.1 Forward Current vs Forward Voltage

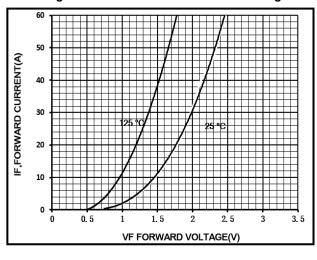


Fig.2 Reverse Current vs Reverse Voltage

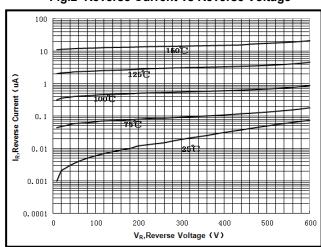
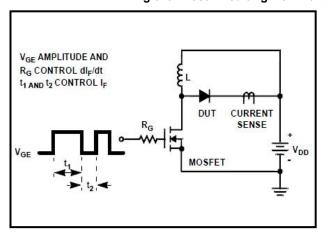
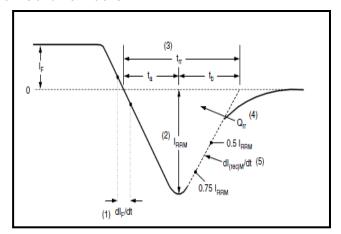


Fig.3 trr Test CircuitFig.4 trr Waveforms and Definitions

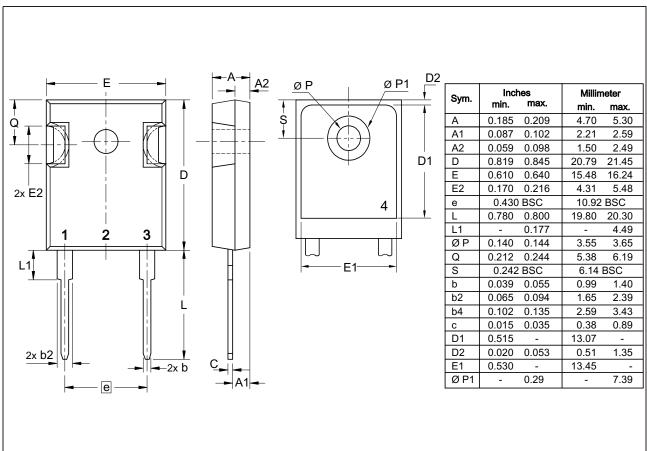




Rev.1.0,23-May-2012 www.crea-tek.com



Package Dimensions



Ordering information

Order code	Package	Packaging option	Base quantity	Packaging specification
CXD3060HU	TO-247AD	Tube/BOX	2000pcs / BOX	

Revision history

Date	Revision	Changes
23-May-2012	1.0	Initial release

Rev. 1.0, 23-May-2012 www.crea-tek.com



CAUTION / WARNING

Information in this document is believed to be accurate and reliable. However, CREATEK does not give any representations or warranties, expressed or implied, as to the accuracy or completeness of such information and shall have no liability for the consequences of use of such information.

Users should independently evaluate the suitability of and test each product selected for their own applications, and CREATEK assumes no liability whatsoever relating to the choice, selection or use of the CREATEK products and services described herein. CREATEK reserves the right to change or update, without notice, any information contained in this publication; to change, without notice, the design, construction, processing, or specification of any product; and to discontinue or limit production or distribution of any product.

Information in this document supersedes and replaces all information previously supplied.

Products are not designed, authorized or warranted to be suitable for use in medical, military, aircraft, space or life support equipment, nor in applications where failure or malfunction of an CREATEK product can reasonably be expected to result in personal injury, death or severe property or environmental damage. CREATEK accepts no liability for inclusion and/or use of CREATEK products in such equipment or applications and therefore such inclusion and/or use is at the customer's own risk.

This document as well as the item(s) described herein may be subject to export control regulations. Export might require a prior authorization from national authorities.

Resale of CREATEK products with provisions different from the statements and/or technical features set forth in this document shall immediately void any warranty granted by CREATEK for the CREATEK product or service described herein and shall not create or extend in any manner whatsoever, any liability of CREATEK.

CREATEK expressly disclaims all implied warranties regarding the information contained herein, including, but not limited to, any implied warranties of merchantability or fitness for a particular purpose. CREATEK only obligations are those in the CREATEK Standard Terms and Conditions of Sale and in no case will CREATEK be liable for any incidental, indirect, or consequential damages arising from the sale, resale, use, or misuse of its products.

Specifications are subject to change without notice
© Copyright 2009,CREATEK Microelectronics

© REATEK ® is a registered trademark of CREATEK Microelectronics

All rights reserved